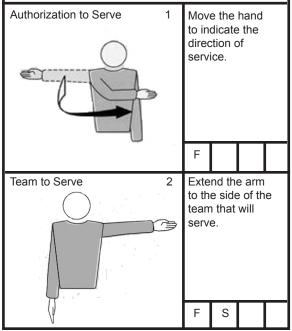
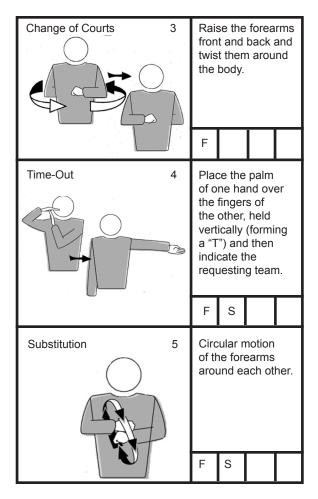
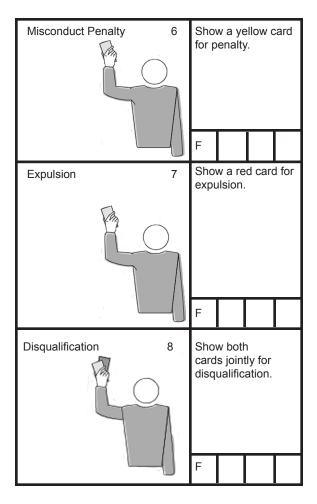
Diagram 11: Official Hand Signals (Indoor)

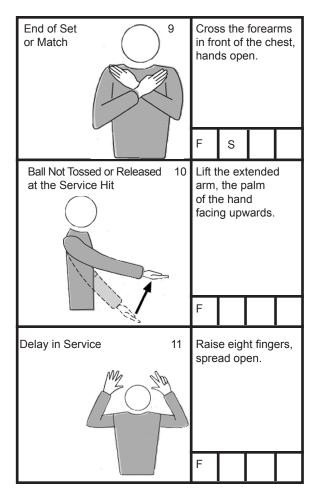
1. All signals which are made with one hand shall be made with the hand on the side of the team that commits the fault or makes the request.

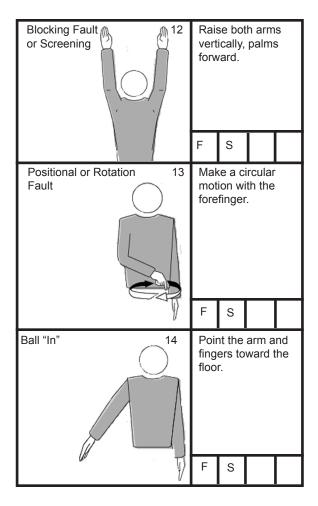
2. After the signal is made, the referee gestures to the player who has committed the fault or the team that has made the request.











Ball "Out"		15	Raise the forearms vertically, hands open, palms toward the body.			
		F	S			
Catch	Catch 16		Slowly lift the forearm, palm of the hand facing upwards.			
		F				
Double Contact 17		Raise two fingers, spread open.				
			I			

