

#### Administrative Slide

- > This presentation requires PowerPoint 2007 or newer
- ➤ A free viewer is available for download from Microsoft
  http://www.microsoft.com/downloads/details.aspx?FamilyID=428d5727-43ab-4f24-90b7-a94784af71a4&displaylang=en
  - ➤ Most pages are automatic, wait for the 

     picture to appear at the bottom left of the page before going to the next slide
  - If you see , it means you need to advance the slide (click the mouse, press the Enter key, Page Down or press the down arrow)









# Be Courteous to Others

#### People Are Here to Learn

#### Please:

- Turn off cell phones.
- Pay attention.
  - Things have changed from last season.
  - Do not distract those who are here to learn.
- Keep conversations to clinic related topics and low volume.
- ✓ If you have a question, ask it.
- The only stupid questions are the ones that you do not ask.
- The person next to you probably has the same question.

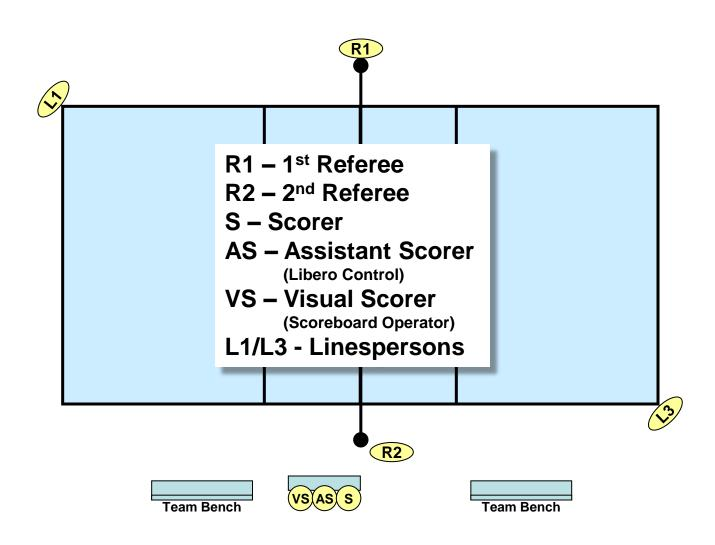






#### Officials and Work Team

#### Common Placement






## **Materials Needed to Keep Score**

- 2 non-deciding set score sheets, or 1-two set sheet
- Deciding set score sheet if match play
- 2 line-up sheets
- Libero control sheet
- Rosters (if required for the event)
- Visual Scoreboard
- Black or blue pen, pencils and eraser
- Correction tape
- Straight edge (ruler) for hour-glasses
- A watch to enter Start and End times









#### Non Deciding set score sheet



Deciding set score sheet



Two set score sheet



#### Libero Control sheet

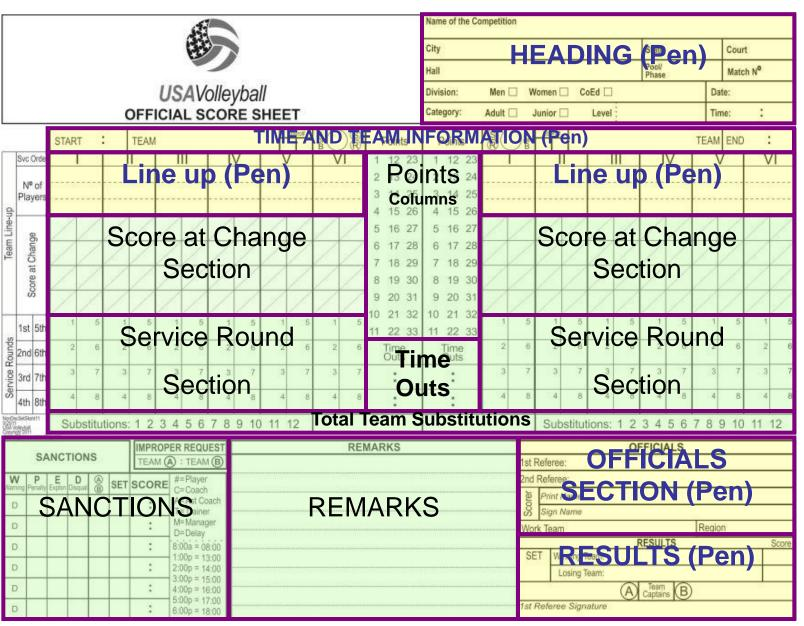
SE LINE-LI	T 1 BHEET	LIBERO	LINE-U	P SHEET	87	SET 3 LINE UP SHEET TEAM						
IV			IV	111		_IV						
V	VI	Ħ	V	VI	Ħ	L.V.	VI					
6	.0040	REPOYCH H SIGNATURE	6	COAC	SOTACE + SIGNATURE	6	COAC	SERVICE H DIGNATUR				

Line-up sheet for each team



#### Parts of the SCORE SHEET









#### **Beginning the Score Sheet**

- As soon as you have completed playing your match and it is your turn to officiate get your pens, pencils, watch, eraser and correction tape
- Start the Heading and Officials section of the score sheet while you are waiting for the results of the coin toss at the captain's meeting





#### **Heading and Officials Sections**

# Using Pen And CAPITAL LETTERS Enter Heading Information

Make sure you complete all <b>Division</b> , <b>Court and</b> Match information for accurate posting of results.	HOUSTO	* .
• For the <b>Date</b> use: <b>MM/DD/YY</b> (03/14/12)	COURT 2	
• For the <b>Time</b> use International Time (hhmmi): 8:00 AM would be 08:00 1:15 PM would be 13:15	GIRLS JUNIOR MARCH	- MATCH 8 16's 14, 2012 (03/14/12) FIME 2:00 PM (14:00)
Name of the Competition REGIONAL CHAMPIO	ONSHIP	
City HOUSTON *	State TX	Court 2
Hall CONV CENTER	Pool/Phase B	Match Nº 8
Division: Men ☐ Women ☒ CoEd ☐		Date: 03/14/12
Category: Adult ☐ Junior ☒ Level	16	ime: 14:00 F



## **Using Pen And CAPITAL LETTERS**

#### **Enter Officials LAST NAME, FIRST NAME**

1st Referee: SAM GOODE

2nd Referee: JESSE SMART

Scorer: TAYLOR QUICK

Do Not sign until the end of the set.

Work Team: ACES

Region: LS (Lone Star)

[Work Team Region]

Set Number: 1



#### **Results of the Coin Toss**

 Name of the Competition

 REGIONAL CHAMPIONSHIP

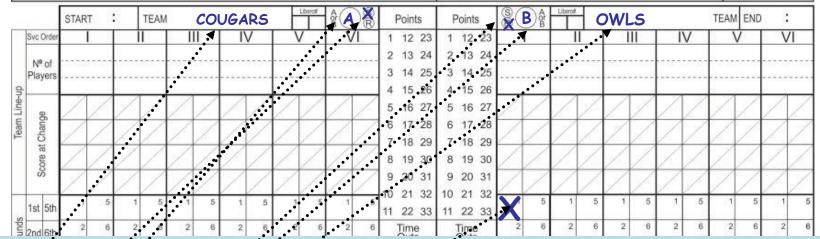
 City HOUSTON
 State TX
 Court 2

 Hall CONV CENTER
 Pool/ Phase B
 Match N° 8

 Division:
 Men □ Women X CoEd □
 Date: 03/14/12

 Category:
 Adult □ Junior X Level : 16
 Time: 14 00

#### USAVolleyball OFFICIAL SCORE SHEET



**Enter the Team Information in Pen and CAPITAL LETTERS** 

COUGARS serving on the left.

Put an A in the circle. Cougars will be Team A for the whole match.

X the service circle,

OWLS receiving on the right.

Put a B in the circle. Owls will be Team B for the whole match.

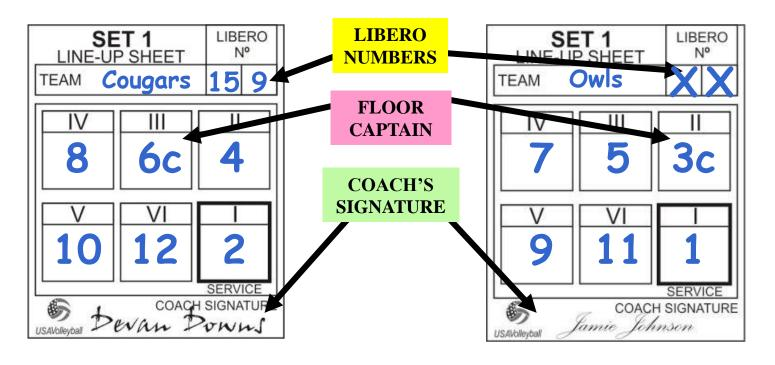
X the receive circle and

X the first service round box in the receiving teams' column I.





#### **LINE-UP SHEETS**



- Once the line-up is signed and received it may not be changed, unless a regular substitution is made
- Look for a Libero number when the line-up is received so it may be added if the coach forgot
- The coach must fill out the line-up for each set
   Do Not just use the 1st set line-up for the 2nd set

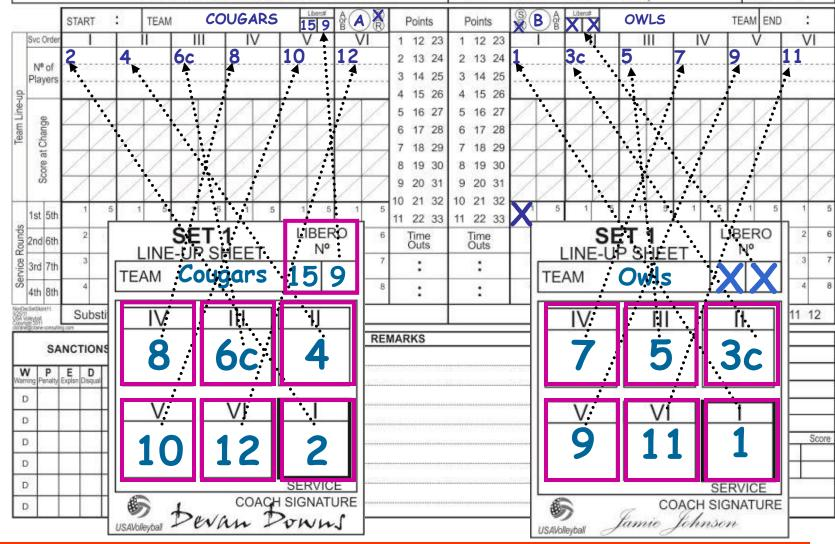






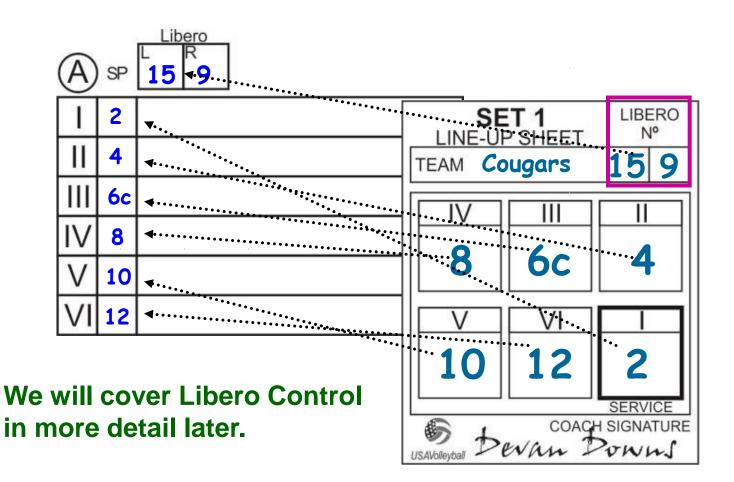
#### USAVolleyball OFFICIAL SCORE SHEET

Name of the Competition REGIONAL CHAMPIONSHIP **City HOUSTON** State TX Court 2 Pool/ Phase B Hall CONV CENTER Match Nº 8 Division: Men Women CoEd Date:03/14/12 Category: Junior X 16 Time: 14 00 Adult Level :





# Give the LINE-UP to the Assistant Scorer to enter





# **2<sup>ND</sup> Referee & <u>Scorer</u> DOUBLE CHECK** that the Line-up is Entered CORRECTLY

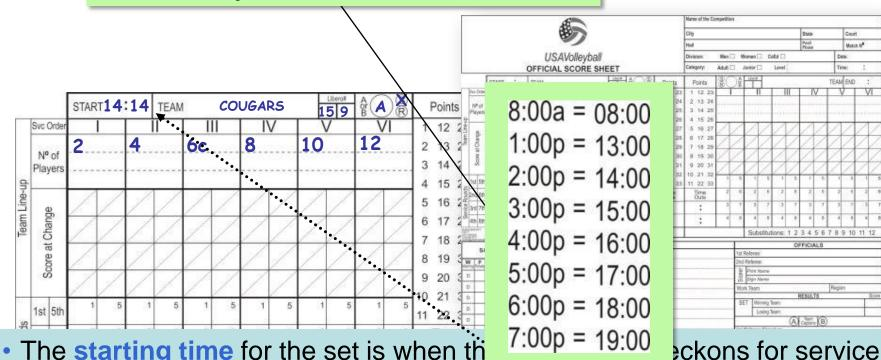
	START	: TEA	M COL	JGARS	15 9	ŶA ₩	Points	Points	S B A	XX	WLS	ore comme	TEAM END	:
Svc Order				IV	V	VI	1 12 23	1 12 23			III	IV	V	VI
110 - 6	2	4	6c	8	10	12	2 13 24	2 13 24	1	3c	5	7	9	11
Nº of Players							3 14 25	3 14 25						
2007.005							4 15 26	4 15 26		A CONTRACTOR OF THE PARTY OF TH	PER TROPIES ASSESSED		77	
ge			1/1/				5 16 27	5 16 27	///					17

- After entering the line-ups on the score sheet
  - The second referee should verify that you have written them correctly
  - Then the second referee takes the line-up sheets and checks the line-ups on the floor
  - The scorer should check the line-ups at the same time to be sure the line-ups are entered correctly and the players are in the correct positions on the court



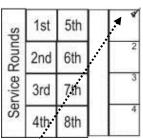
#### **Entering Start Time**

Remember: you have a built in Cheat-Sheet



- The starting time for the set is when the
- The time is entered in Pen
- Use International time. Ex: 2 PM = 14:00
- The set starts at 2:14 PM. List the start time as (14:14)





- ✓(tic) the number in the upper right corner of Service Rounds box for each correct server when they CONTACT the ball for service
- If it is the wrong server- DO NOT ✓ the number in the service round box.
  - Only enter the Exit Score (total team score)
  - Do not notify the 2<sup>nd</sup> Referee until after the wrong server has contacted the ball
- DO NOT ✓ the Service Rounds box if the <u>server fails to serve in the</u> <u>alotted time</u> and a loss of rally is issued without contact of the ball
- DO NOT ✓ the Service Rounds box if a Server tosses a ball and lets it drop. Note: 14 and under are allowed to toss the ball and let it drop one time per service
- DO NOT ✓ the Service Rounds box if the last point of the set is scored on a loss of rally. Just enter the set point as the exit score for the next server
- For the first rotation ✓ boxes with the number 1. For the second rotation ✓ boxes with the number 2 and so on.

Ticking the Service Round Box.





#### USAVolleyball OFFICIAL SCORE SHEET



		STAR	т14	:14	TEAM	И	CC	DUG	ARS	5 1	Libero#	ê A	) <del>*</del>	Γ	Points	P	oints		S (	Bor	Liberal	70	WL	.5			TEAM	END	:	
	Svc Order				11		11		V		/		/	1	12 23	1	12 2	3				1	- 1	11	- 4	V	1	/	1	/
	Nº of	2		4		6c		8		10		12	sana	2			13 2	- 1	1		.30		5		7	55537	9		_1:	
dn-	Players													3	12377	3,500	14 2 15 2													
	1	/	/	/	1	/	/	/	/	/			/	5	16 27	5	16 2	7		/		/	/			/				/
Team Line		/	/	/	/	7	/	/	/	/	/		/	6			17 2 18 2		/	/	/	/	/	/		/				/
	Score at	/	/	1	/	/	/	/	/	/	/		/	8			19 3	_			/	/	/			/				/
	SS	/	/	/	1	/	/	/	/	1	/	/	/	9		1000	20 3		/	/	/	/	/	1	/	/	/	/	/	1
	1st 5th	Y	5		5	1	5	1	.5	31	5	:1	5	10	21 32 22 33	10	21 3		X	5	1	5	1	5	1	5	-1	5	1.	5
Sounds	2nd 6th	2	6	2	6	2	6	2	6	2	6	2	6		Time Outs	(	Time Outs		2	6	2	6	2	6	2	6	2	6	2	6
vice F	3rd 7th	3	7	3	7	3	7	3	7	3	7	3	7		:		:		3	7	3	7	3	7	3	7	3	7	. 3	7

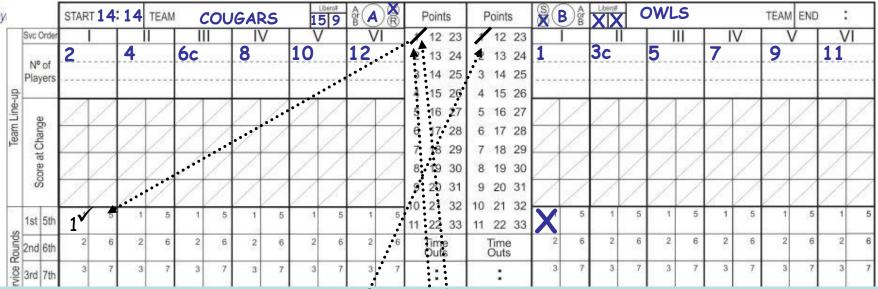
Once the set begins you may use Pen or Pencil.

✓ the number in the Service Rounds box when Cougars #2 (the first server) legally contacts the ball

Do Not ✓ before they contact the ball.







Cougars score a point. Slash point 1 in the points column.

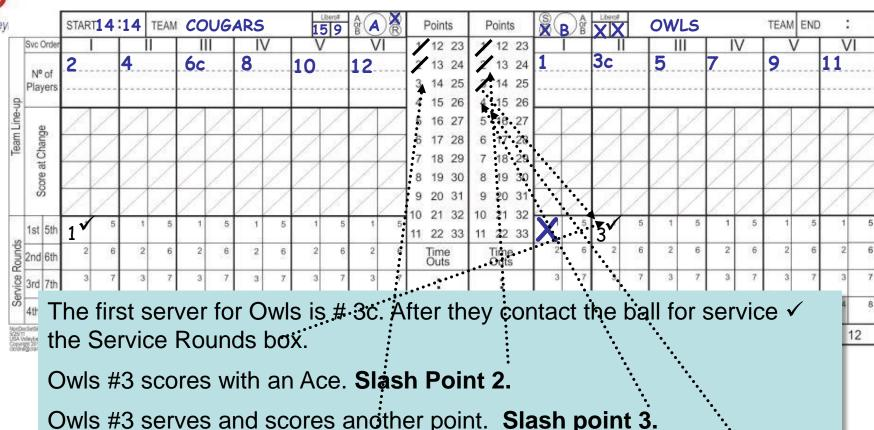
Cougars #2 serves again. You do not do anything on the score sheet, but you must visually check that #2 is still the server.

Cougars #2 serve out of bounds. That ends #2's term service.

Enter the **EXIT SCORE-** (The total team score at the end of the service) in the Service Rounds box. Cougars have 1 point.

Now slash the loss of rally point for Owls in their Points column.





Owls #3 serves and scores another point. Slash point 3.

#3 then commits a **Foot Fault**:while serving.

No additional information needs to be recorded for a Foot Fault

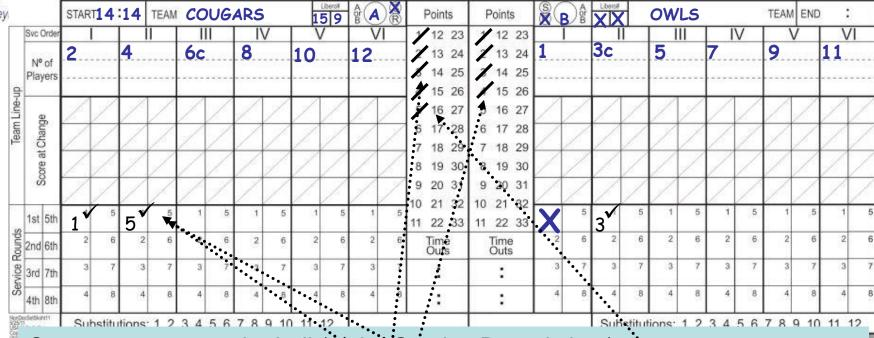
Since the Foot Fault is the end of #3's service enter the Exit Score of 3.

Now slash the **loss of rally point** for Cougars in their Points column.



## WSAVallou

## **Scoring the Set**



Cougars #4 serves the ball ( the Service Rounds box)

and scores a point. Slash point 3:

Cougars #4 serves and wins two more points. Slash points 4 and 5

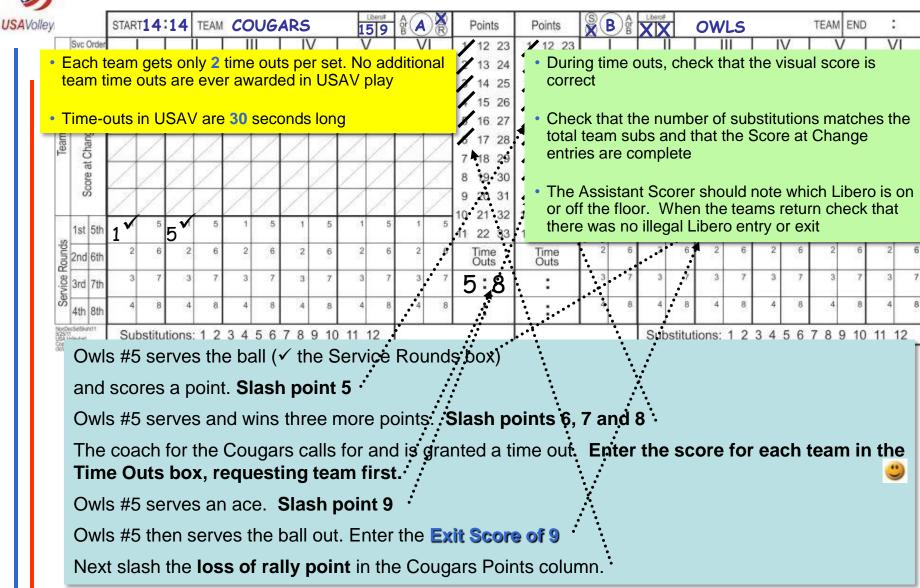
Cougars #4 serves the ball into the net. Enter the Exit Score of 5

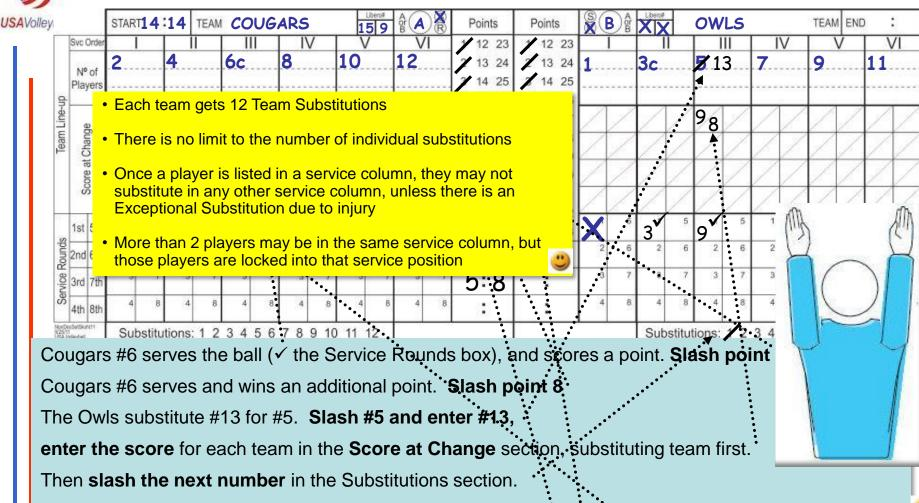
Now slash the loss of rally point for Owls in their Points column.



# (SAValloy

#### **Scoring the Set**





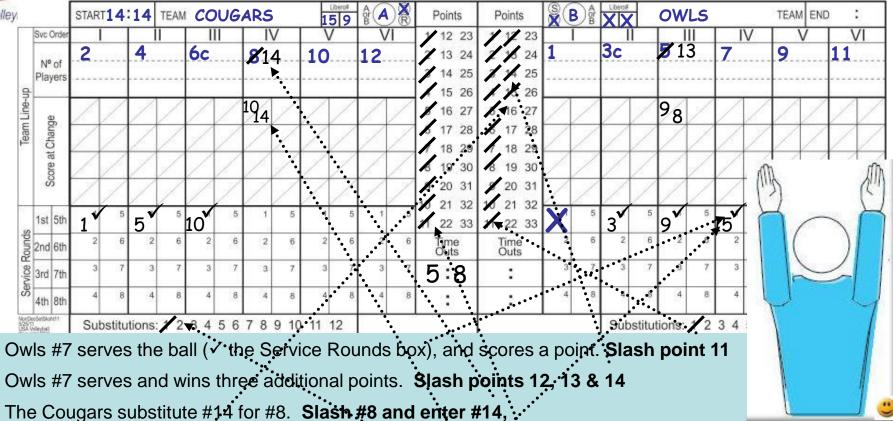
When you have completed your entries, hold your arms up with palms facing out to show you are ready

Cougars #6 serves two more points. Slash points 9 and 10.

Cougars #6 then serves the ball into the net. Enter the Exit Score of 10,

Next slash the loss of rally point for Owls in their Points column.





then enter the score for each team in the Score at Change section, substituting team first.

Finally, slash the next number in the Substitutions section.

Owls #7 serves one more point, then serves the ball out.

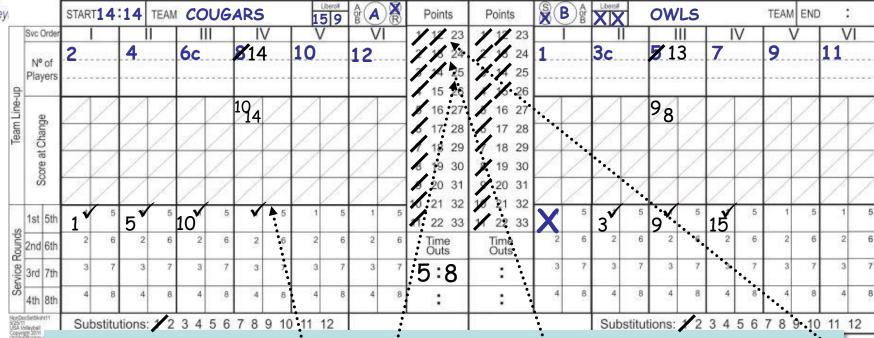
Slash point 15 then enter the Exit Score of 15

Next slash the loss of rally point for Cougars in their Points column.



# USAVolley

#### **Scoring the Set**



Cougars #14 serves the ball ( the Service Rounds box), and scores a point. Slash point 12:

Cougars #14 serves and wins another point. Slash point 13.

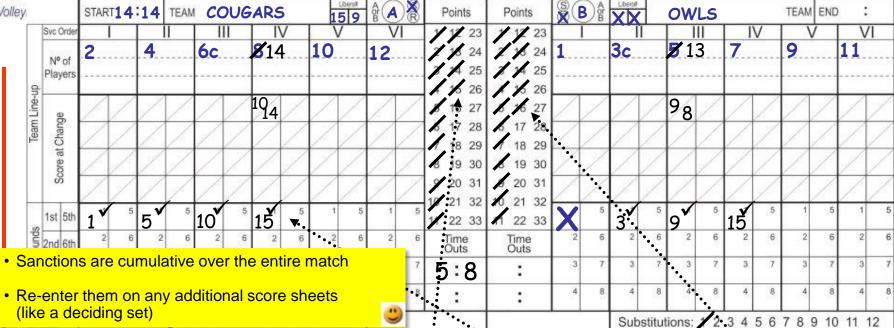
After the referee blows the whistle and signals for serve, Owls #9 requests a time out.

The referee denies the request and allows the rally to continue.

Cougars win the rally. Slash point 14:







	SA	VNC.	TION	IMPROPER REQUES  TEAM (♠): TEAM (♠)					
<b>W</b> Warning	<b>P</b> Penalty	<b>E</b> Explsn	<b>D</b> Disqual	(A) (B)	SET	SCORE	#=Player C=Coach		
D						:	A=Ast Coach T=Trainer		
D							M= Manager D= Delay		
D						:	8:00a = 08:00		
D						:	1:00p = 13:00 2:00p = 14:00		
D						:	3:00p = 15:00 4:00p = 16:00		
D						:	5:00p = 17:00 6:00p = 18:00		

At the end of the rally, R2 tells you "Improper Request on the Owls" (Team B):....

In the IMPROPER REQUEST box place an X through the circled B.

Cougars #14 serves one more point, then serves the ball out.

Slash point 15 then enter the Exit Score of 15.

Next slash the **loss of rally point** for the Owls in their Points column.

# **USAVolley**

#### **Scoring the Set**



Owls #11 serves the ball.

#9 should have served the ball, so that is an incorrect server.

Notify the R2 as soon as the server contacts the ball for service:

Do not enter a tic mark, just enter the Exit Score of 16:

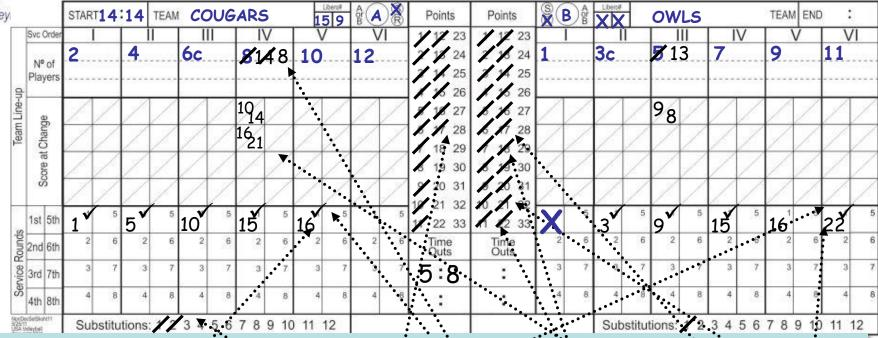
Next slash the loss of rally point for Cougars in their Points column:

No additional information needs to be recorded for a Wrong Server.



## 6

#### **Scoring the Set**



Cougars #10 serves the ball ( the Service Rounds box), and the ball goes out.

Enter Exit Score of 16 and slash the loss of rally point for Owls in their Points column.

Owls #11 serves the ball (✓ the Service Rounds box), and scores a point. Then scores 3 more points.

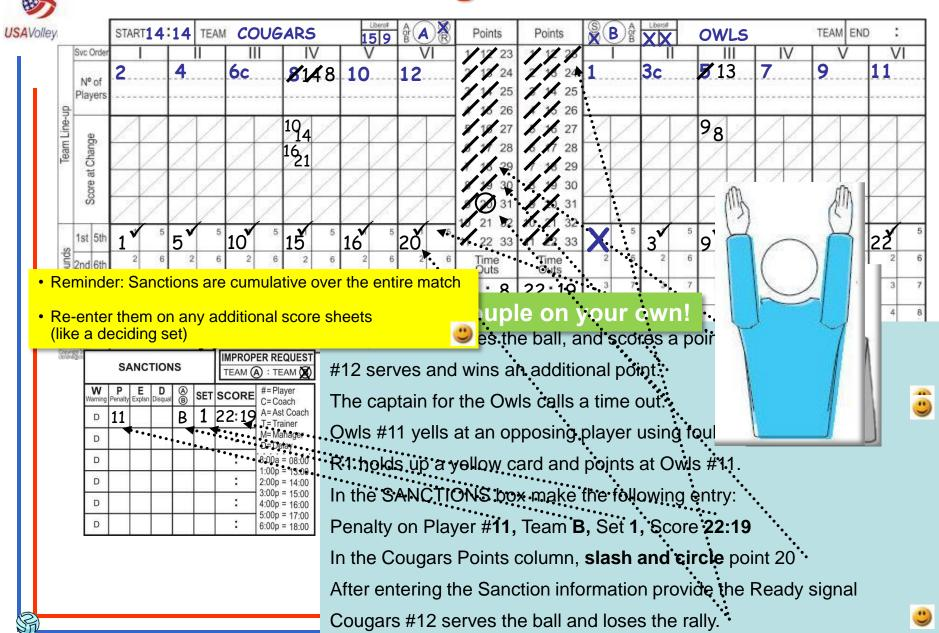
The Cougars substitute #8 for #14. Slash #14 and enter #8

then enter the score for each team in the Score at Change section, substituting team first.

Finally, slash the next number in the Substitutions section.

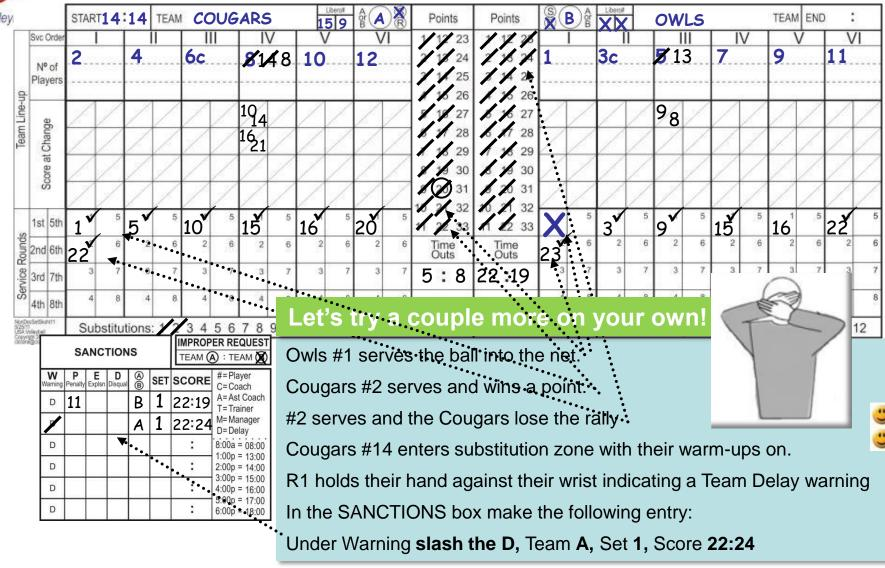
Owls #11 wins one more point, then loses the next rally. Slash Owls next point, enter exit score and slash loss of rally point for the Cougars:



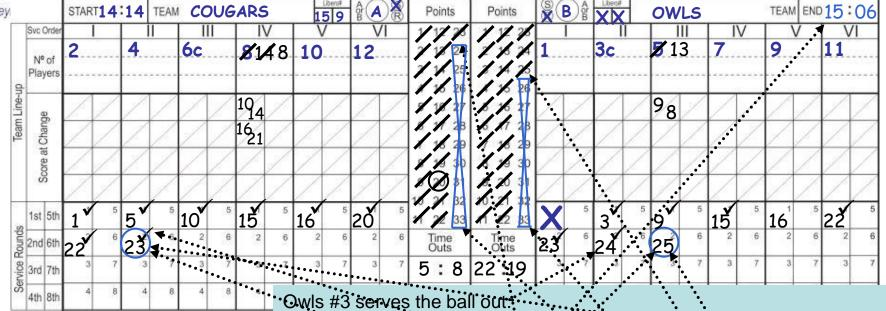


## WSAVallou

#### **Scoring the Set**







SANCTIONS TEAM (A) : TEAM (X) SET SCORE C=Coach A=Ast Coach 11 T=Trainer M= Manager 1 22:24 D=Delay 8:00a = 08:00 1:00p = 13:00D 2:00p = 14:00 3:00p = 15:00D 4:00p = 16:00 5:00p = 17:00 6:00p = 18:00

3 4 5 6 7 8

IMPROPER REQUES

Substitutions: 1

Cougars #4 serves, but her team loses the rally.

Owls won the set on a side-out:

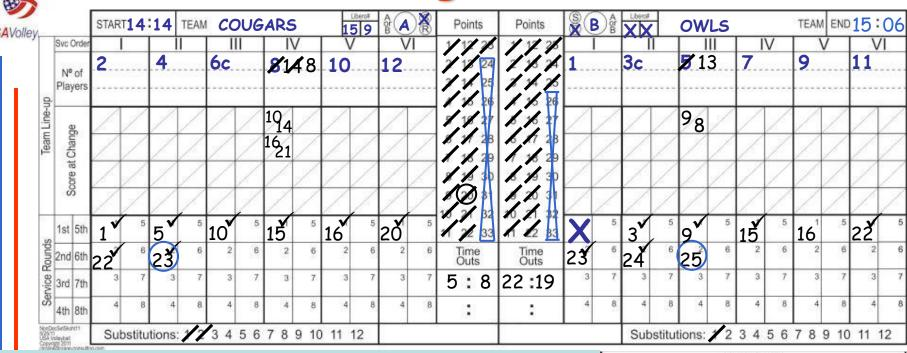
No tic mark is entered in the Service Rounds section for #13, only the exit score showing set point

Switch to PEN to complete the remainder of the score sheet. The set ends at 3:06pm. Enter the time in the END box (International time) In the Service Rounds section Circle the last exit score for each team. In the Points column for each team, "hourglass" any unused points.

- A separate hourglass should be drawn for each column
- The hourglass should begin above the first number and end below the last number







Enter the Winning and Losing teams and scores in RESULTS .... Check your score sheet for any oversights or errors, then sign ...... Have the Team Captains sign the score sheet (Coaches for Juniors) Give the score sheet to the R1 for their signature ....

OFFICIALS

1st Referee: GOODE, SAM

2nd Referee: SMART, JESSE

Print Name QUICK, TAYLOR

Sign Name Quick

Work Team ACES

Region LS

RESULTS

Score

SET Winning Team: OWLS

Losing Team: COUGARS

A CTeam A Capitains B ACES

Net Referee Signature

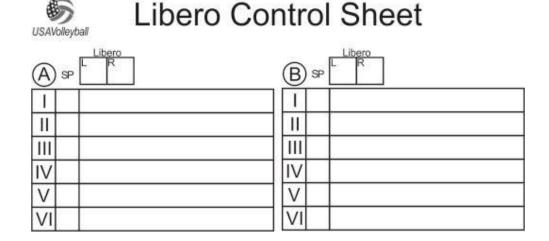
Los Doods

YEA!! You have successfully completed your score sheet! Vest Referee Signature



#### **New Rule on the LIBERO**

- There may be two liberos designated at the beginning of the match
- Only one may be on the court at any time
- The designation is for the <u>match</u>
- One libero will be designated the Acting libero by the coach (L on the Libero Control Sheet)
- The other libero will be the second or Reserve libero (R on the Libero Control Sheet)

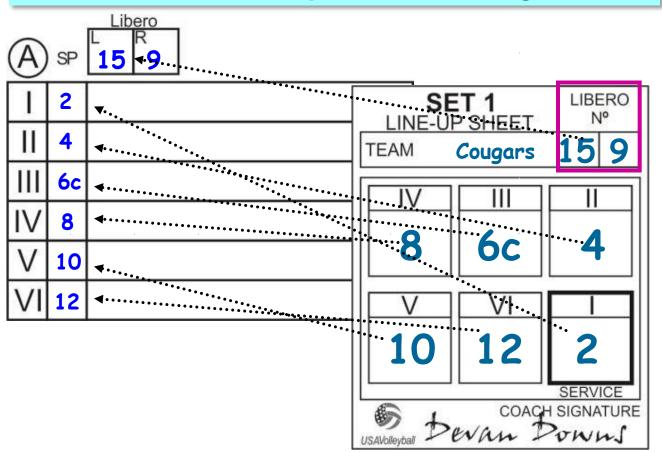






#### **Controlling the LIBERO**

Assistant Scorer / Libero Control should enter the line up of teams having a Libero

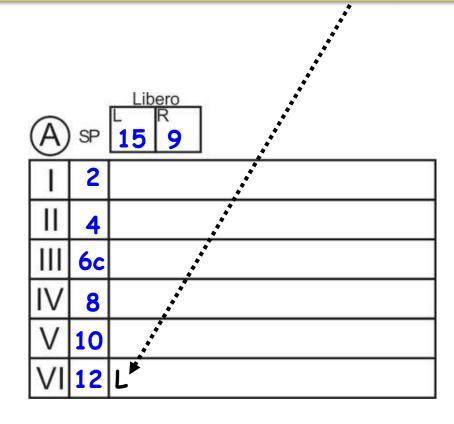




## **Controlling the LIBERO**

Cougars' Libero replaces #12.

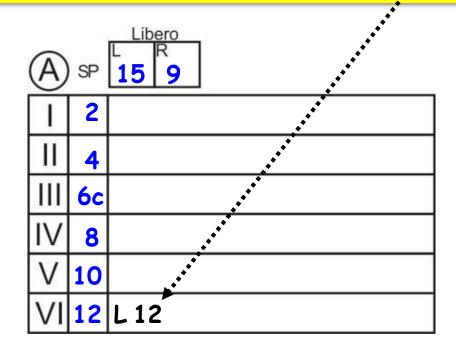
Write an L on the line next to player #12





#### **Controlling the LIBERO**

- When the Libero leaves, the player whose # is before the L must replace the Libero. Cougars' #12 replaces the Libero. Write 12 next to the L.
- The Libero Must sit out one completed Rally before re-entering the set.
- The Assistant Scorer should check that the Libero DOES NOT. play the front row or serve.

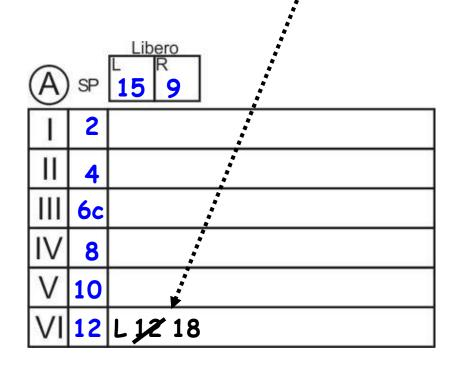






#### **Controlling the LIBERO**

- The Assistant Scorer must also track regular substitutions. Cougars' #18 replaces #12. Slash the 12 and write 18.
- Remember that the Libero must always be replaced by the player whose number is listed before the L. A regular substitution can be made right away.

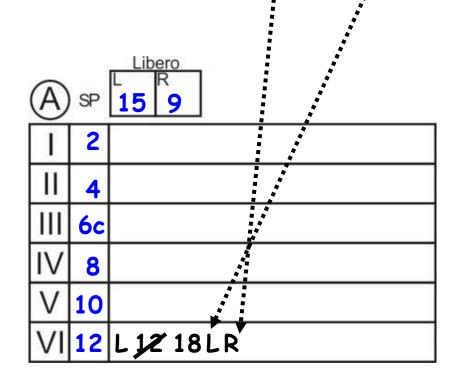






#### **Controlling the LIBERO**

- When the libero returns, enter an L next to the last number.
- If the reserve libero enters the set the active libero must leave, enter R
- Remember : there can only be one libero on the floor at a time







## **Sheet**

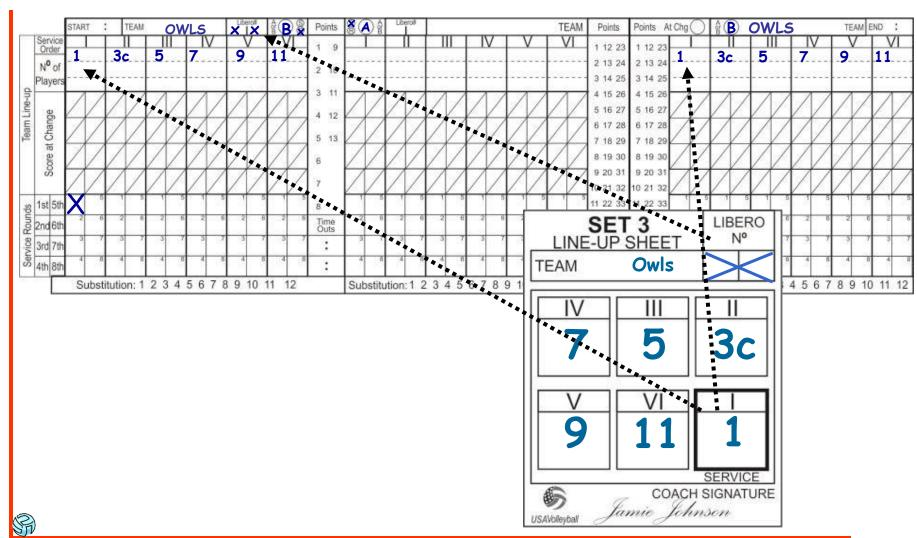
5	Deciding S	et Score
Volleyball	£.	Name of the Competition
		City
		Hall
	USAVolleyball	Division: Men
	OFFICIAL SCORE SHEET	Category: Adult

City				State		Court
Hall				Pool/ Phase		Match Nº
Division:	Men 🗌	Women	CoEd	: 10	Da	te:
Category:	Adult 🗆	Junior 🗌	Level		Tir	ne: :

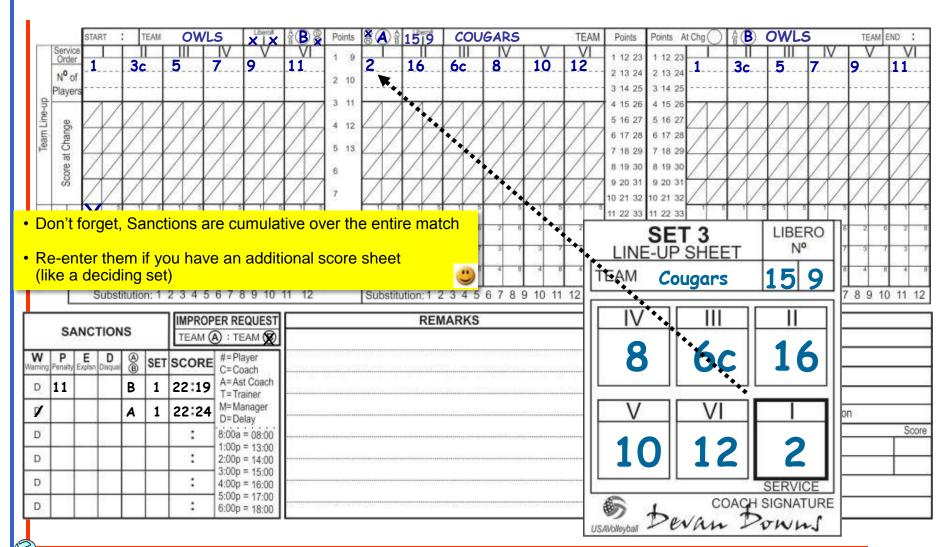
		STAR	RT.	:	TEAN					LR	ero#	8	)8	Points	8	9	Lbe	e0#							TE	AM	Points	Points A	t Chg	0	8	)					TE	AM E	ND
Servi	er er						Ш		V	F	V	1	/	1 9				Ц			1	V	1	/_	_ \	/1	1 12 23	1 12 23							1	V			V
N <sup>o</sup> o	of													2 10										***			3 14 25												
Change		/	/	/	/	1	1	1	7	1	7	1	/	3 11	/	/							/				4 15 26 5 16 27		/	/	/	/					/		
		/	/	1	1	1	/	1	1	1		1		5 13									/				6 17 28 7 18 29		/	/	/	/							/
Score at		/	/		/		$\mathbb{Z}$	1		1		1		6	/								/				8 19 30	8 19 30	/	/	/	/	/				$\mathbb{Z}$		A
Š			/	/	/		1	1	1	1	/	1		7						/							9 20 31 10 21 32	9 20 31 10 21 32		/	/	/							/
1st 5	5th		5		1								5	8		- 5				5	,	5		5	- 12		11 22 33	11 22 33		5			1	. 5	1	- 5		. 5	
1st 5 2nd 6 3rd 7 4th 8	5th	2	- 6	2	-	- 3	1				8	2	6	Time Outs	2	- 6	. 2	6	2		2	- 6	2	6	- 2	6	Time Outs	Time Outs	.2	G	2	. 6	- 2	- 6	2	8	2	. 6	2
3rd 7	7th	3	1	3	1			13			1	3	1		3	- 7	3	7	3	7	3	7	3	7	3	- 7	-:	:	3		3	3	3	- 17	- 3	ँ	3	- 7	3
4th 8	Bth	4	8	-		3.5			1	-		4	8	:	4	. 8	.4	8	4	8	4	8	.4	В	4	8		:	A	8	4	8	- 4	- 8	- 4	. 8	4	8	4
ACT OTS. Const	_	S	ubst	itutio	on: 1	2	3 4	5 6	7	8 9	10	11	12		Sut	stitu	ition:	1 2	3 4	4 5	6.7	8 9	10	11	12	ĺ				Sul	ostitu	ution	1 2	3 4	4 5	6 7	8.9	10	.11

	_					IMPROP	ER REQUEST	REMAR	KS				OFFICIALS	1
	SA	ANC.	HON	S		TEAM (	): TEAM (B)			1st	Refere	e:		
W Warning	Р	E	D	(A)	SET	SCORE	#=Player			2nd	Refere	ee:		
waning	renasy	Eligida	Dioqual	(R)			C=Coach A=Ast Coach			orer	Print	Name		
Ь	_				_	- 18	T=Trainer		\$10,140,000 \$10,161 \$10,161 \$10,161 \$10,161 \$10,161 \$10,161 \$10,161 \$10,161 \$10,161 \$10,161 \$10,161 \$10,161 \$1	- 8	Sign	Name		
D							M=Manager D=Delay			Wo	rk Tear	n	Re	gion
D						:	8:00a = 08:00						RESULTS	Score
				5 8	3 2	- 20	1:00p = 13:00			SE	ET W	finning Team:		
D					_	-	2:00p = 14:00 3:00p = 15:00					Losing Team:		
D						1	4:00p = 16:00						(A) Captains (B)	-11
D							5:00p = 17:00 6:00p = 18:00			1st	Refere	e Signature	01 - 10	

# The Line Up for the team starting on the left will also be entered on the far right



## The Line Up for the team starting on the right will be entered in the middle





## Using a Deciding Set Score Sheet for THE FIRST 8 OR 13 POINTS

- For the first 8 points of a deciding set in a match the Time-Outs and subs for the team starting on the far left will also be recorded on the far right
- If the deciding set sheet is used for a **1 set playoff to 25** points the teams will switch sides at **13 points**instead of 8 so you will use the left side until point 13







#### For the First 8 (13) Points

#### **SUBSTITUTIONS and TIME OUTS**

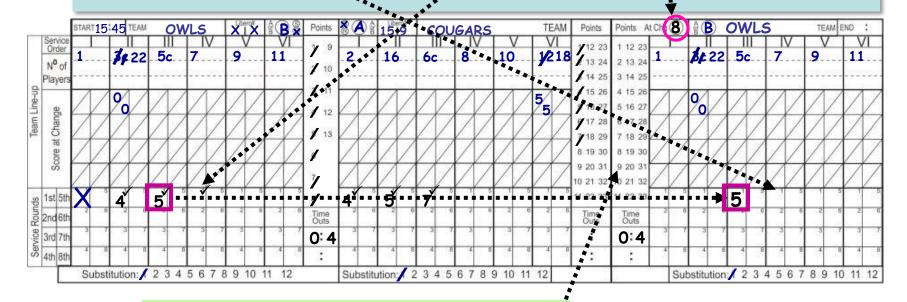
for the Team on the Left Are Also Recorded on the Far Right

							_	. • • •	.***	••											•	* * * ;	**	**	**	• • 1		1 <b>4 4</b>	••••	••		ľ	•													,					
		RT15:	45	TEA	M	0	<u>w</u> c	LS	卫	Liberoff XIX	Abu	B	×	Points	200	A	) ĝ 1	15	19			OU			5	••	•	•	EAM		Points	Ī	Points 1 12 2 2 13 2	At	Chg	Q	Ŷ	B	3) (	ον	<u>γι</u>	LS		π7	_	TE	EAM E	1000 000		: 7	J
Service Order N <sup>0</sup> of Players	-4		be	22	2 50	<u>                                      </u>	7	<u>V</u>	9	<u>V</u>	1:	VI L1		) 9 / 10	0	2		16	6	60	C	8	8		-10	0	1	1/2:		1	1 12 23 1 13 24 1 14 25	3 1 4 :	1 12 2 2 13 2 3 14 2	23 24 25	1		1	42	22	5	5c		7	IV 	9	_V	200	11	VI 11		Vi America
Change	1	1	96	1	7	Z	X	7	7	7	7	7	/	/ 11 / 12	1/	4	4	A	1	Z	1	7	4	1	4	Z.	7	55	1	17	# 15 26 5 16 27 6 17 28	27 5	4 15 2 5 16 2 6 17 2	27	2	Z,	0	0	4	/	7	1	Z	Z	7	4	7	7	7	Z	1
Score at Cha		1	1	1	1	1	1	K	1	*	X	*	7	6 13	K	7	7	7		2	1	1	1	2	2	1	X	H	2	7 8	7 18 29 8 19 30	29 7 30 8	7 18 2 8 19 3 9 20 3	29 Z		/	K	1	2	/	X	1	/	1	X	H	2	V	1	2	1
	X	8	4	X	5	/	1/2	X	5	1	1	7	3	7 8	2	4,	7	, <sup>2</sup>	/	* 7 <sup>v</sup>	X	1/	7	5	4	4	5	7	- 1	10	9 20 31 0 21 32 11 22 33	32 10	9 20 3 10 21 3 11 22 3	32		/	5	1	5	/	7	5	4	/	5	4	4	5	7	1	1
2nd 6th 2nd 7th 3rd 7th 4th 8th	3	6	2	3	7	3	7	3	5	3	7	3	7	Time Outs 0:4	e s	3	7	3	6	7	3	7	3	7	2	5	7	3	6	-	Time Outs	_	Time O:4	_	3	6	F	3	7		3	7	2		7	3	6	F	3		7
4th 8th		Subst	tituti	ion:	1 2	3 4	5 1	6 7	8 5	9 10	) 11	12	2	:	10	3ubs	stitu'	4 Ition	B 1 1	2 3	4	5 6	ž 7	8	9 1	0 1	1 1	12	8		:	1	:		4	St	ubsi	4 titu	tion		2	3 /	4 5	6	7	8 9	9 10	0 1	11	1:	A STATE OF THE PERSON NAMED IN
s	AN	ICTIC	ON	s						EQUE: EAM (		-	_	=	_	=	_	_	RI	REMA	ARI	KS		_	_	_	_	_	_	_	15	st R	teferee	e:	_	= GC	20					ALS				_	_	_	_	_	-
_	-	E Disq		(6)	-	TSC	20-0125-011	C:	#=Play	oach	A.																			1200 1200	2nd	nd Re	Refere Print I	ree:	9 5	SN	MA	AR"	I,	J	JE:	55	SE		_	_	_	_	_	_	- ,
D 11	+	+	+	B	+-	22	-41-	T:	T = Trai M= Mar	anager				A 1545	ALCONOMIC STREET			ANTONIO										ATTEN!				တ် S	Sign 1	Nan	me			_	<u>-</u>	_	<b>A</b> .	<u>—</u>		_	Regio	- n	=	<u> </u>	_	_	-
D				_			:	D:	D= Del 3:00a =		3:00																			*****			Team		ACE			_	P	RES	SUL'	.TS		IVE	)ÿıu	Alter	_	LS			So
D D	-		7	ķ		-	:	2:0	2:00p = 3:00p =	= 14:0 = 15:0 = 16:0	00:4	*****			*******															******		SET 3		-	sing Te	0000000	0.00	7	A)	T	eam	_	<u>ন</u>	_	_	_	_	_	<u>+</u>	_	-
D	T	+	$\pm$				<u>:</u>	5:0	5:00p =	= 17:0 = 18:0	7:00			-	3307230	A130/87				1555	300000	Austra						17070		10000	1s	st Re	Refere	∌e S	iign	atur	10	<u>(</u>	<u>刘</u>	Cap	ytains	5	<u>9</u>	<u> </u>	_	<u> </u>	_	_	//3	_	=



## If the team on the Left scores the 8th point

- Record OWLS score **(8)** in the Points at Chg circle next to the team name on the far right.
- Do Not enter exit score for OWLS #7, they are still serving.
- Transfer the last Exit Score from the far left to the far right

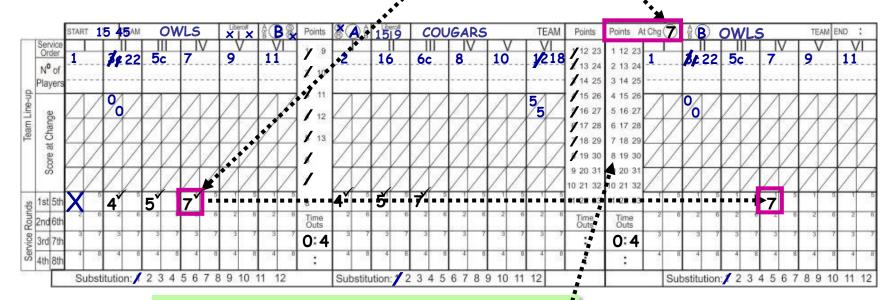


- Next point scored by the OWLS will be recorded here
- · Previous points are not slashed on the right



## If the team on the Right scores the 8th point

- COUGARS win point 8 on a loss of rally.
  - Record OWLS score (7) in the Points at Chg circle next to the team name on the far right. •.
  - Transfer the Owls' last **Service Rounds exit score** from the far left to the far right



- · Next point scored by the Owls will be recorded here
- · Previous points are not slashed on the right



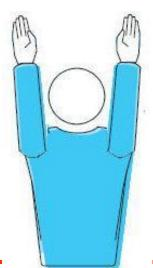
**USAVolleyball** 



## Quick Reference on Substitutions

#### THE FOUR ACTIONS FOR A SUBSTITUTION

- Slash the exiting player #, enter the sub player #
- Write the score at the time of the substitution (Sub team score first) in the Score at Change section
- Slash the team sub
- Show the ready signal





### Quick Reference on Use of Pen & Pencil

- Pen may be used for the whole score sheet if desired
- Prior to the contact for the first serve use Pen for:
  - Headings
  - Officials Section
  - Team Names
  - 3 "Xs" for S (R) X
  - Line-ups
  - Start Time
- During set play Pencil may be used for:
  - Slashing points
  - Exit scores
  - Subs
  - Time-outs
  - Sanctions
  - Remarks

- After the last exit score is written switch to PEN for:
  - End Time
  - Circling final exit scores
  - Results section
  - Hour-glassing un-used points
  - Scorer signature
  - Team Captain/Coach signatures
  - R1 signature





### **Scorer Tips**

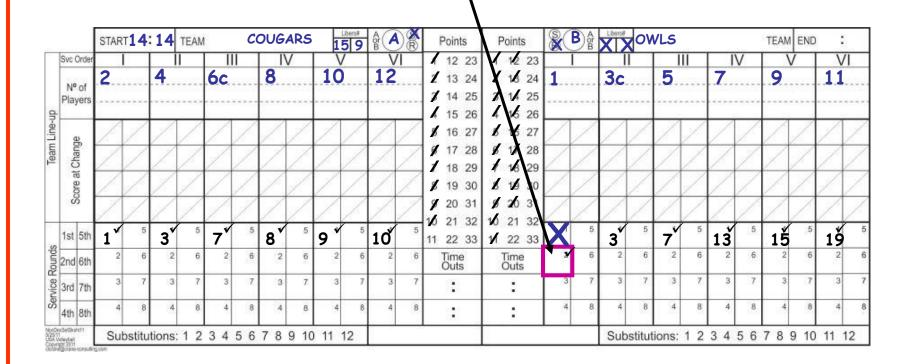
- If a Replay is awarded, the scorer records nothing on the score sheet (make sure the visual score is correct)
- If A Mind Change occurs, (1st referee reverses a call) erase or white out any changes to the score sheet
- If you have a mistake on the Pen sections and have no white out tape you may X out the mistake and write the correct information immediately following the X





#### **Scorer Tips**

■ The **Receiving team** always starts the 2nd round of service boxes first because they rotate into service. \







### **Scorer Tips**

- Make sure at the beginning of each service that you have awarded the loss of rally point. NO TWO EXIT SCORES for one team should be the same, they will have earned a loss of rally point
- Owls' # 1 serves their first serve into the net Should the Exit Score be 19?
- No, the last exit score was 19

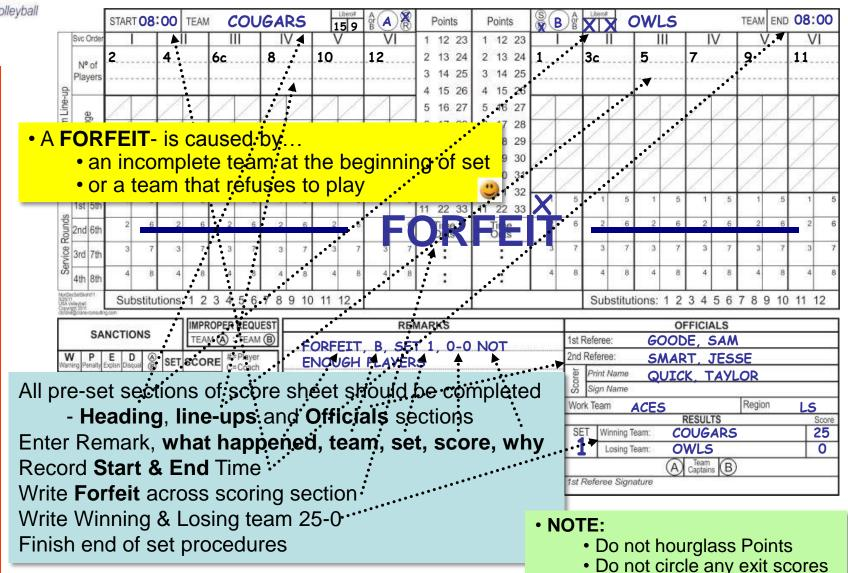
Side-out point 20 has been missed. Slash 20 and give the Exit score of 20

	-	STAR	14	14	TEAM		C	OUG		1	59	함(A	7 69	Points	Points	S E	) ĝr	XIX	0	WLS	-			TEAM	END	_:	
Svc Orde		2		4		6c		8	/	10	<u>/</u>	12		1 12 23 Z 13 24	1 12 23 2 15 24	1		3c		.5.		7	V	8		11	1
Player	s -													7 14 25 4 15 26	2 1/4 25 4 1/5 1/6	****							/				
ge					/					/			/	8 16 27	X 16 27		/			$\boxtimes$	Z					/	1
Chan		1				/	/		/					7 17 28 7 18 29	1 28						×		/			/	
Score at Change		/	/	/	/	/	/	/	/	/	/		/	8 19 30	8 1 30		/	/	1		/		X				1
S		1	7	/			/			/			7	9 20 31	8 20 81		/			/			/	X	A	/	9
1st 5th		1	5	3	5	7*	5	8	5	9 *	5	10	5	10 21 32 11 22 33	10 21 32 11 22 33	X	5	3	5	7 1	5	13 <sup>'</sup>	5	15	.5	19	
nd 6tl	h	2	6	2	6	2	6	2	6	2	6	2	6	Time Outs	Time Outs	20	6	2	6	2	6	2	6	2	6	2	1
rd 7tl	,	3	.7	3	7	3	7	3	7	3	7	3	7	•	:	-3	7	3	7	3	7	3	7	3	7	3	
th 8th	h	4	8	4	8	4	8	4	8	4	8	4	8		:	4	8	4	8	4	8	4	8	4	8	4	
SetSkahét 1 eybalt e 2011 orane-consu		Sut	stitu	tions:	1 2	3 4	5 6	7 8	9 10	11	12							Sub	stitut	ions:	1 2	3 4	5 6	7 8	9 10	11	1



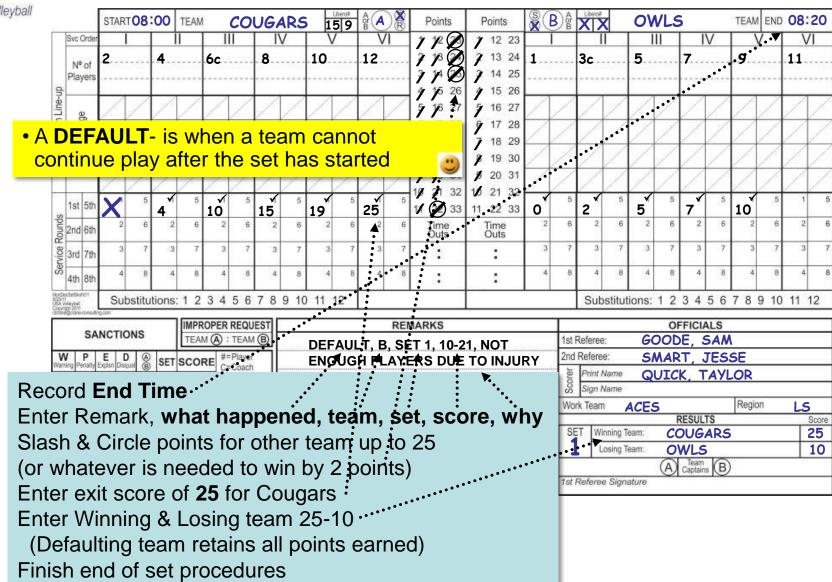


#### **FORFEIT**






#### **DEFAULT**





#### **SANCTIONS BOX**



On the bottom left corner of the score sheet is the SANCTIONS box. This box is used to record common penalties.



## Types of Penalties in the Sanctions Box

IMPROPER REQUEST SANCTIONS TEAM (X): TEAM (B) IMPROPER REQUESTS: #=Player SET SCORE Warning Penalty Explsn Disqual C=Coach A=Ast Coach TEAM DELAY WARNINGS. **►**D 4:8 1 T=Trainer M= Manager - D - D 1 6:10 A TEAM DELAY PENALTIES: D= Delay 8:00a = 08:00 12:8 INDIVIDUAL PLAYER OR 1:00p = 13:00B 18 10 2:00p = 14:00TEAM STAFF PENALTIES" 3:00p = 15:004:00p = 16:00 **EXPULSION** 5:00p = 17:006:00p = 18:00

Since all Sanctions are for the Match, copy the entries to all set score sheets



DISQUALIFICATION

**USAVollevball** 





Thank You for Your Attention